

2012 Guru

PRO CONTROL WAVE SERIES™


The 2012 GURU offers unbeatable high wind comfort and control, flexible feeling and smooth, forward driving power delivery.


control, flexible feeling and smooth, forward driving power delivery.


Finger tip handling and and easily neutralized in transitions. It comes with an Ever Clear window and all scrim and x-ply construction, resulting in incredible strength and light weight, great power and unbeatable high wind control.

New for 2012 are a much lighter construction weight, resulting in a stronger and lighter feeling on the water.

PRO™ CONSTRUCTION Our most advanced sail construction combines light weight and excellent durability by blending the latest in scrim film technology and durable X-Ply. These premium sails are equipped with Carbon Stretch Control™ tendons, the Poly Clev™ angled outhaul system and Kevlar® Real Frame™ panels.







GURU PRO
Control Wave

SIZE	LUFF	воом
2.7	310	128
3.0	327	134
3.3	348	140
3.7	376	145
4.0	393	150
4.2	397	155
4.5	407	159
4.7	417	163
5.0	427	167
5.3	437	175
5.6	447	179

TOP	RDM	BAT
Adjust	340/15	4
Adjust	340/15	5
Adjust	340/15	5
Adjust	370/17	5
Adjust	370/17	5
Adjust	370/17	5
Fixed	400/19	5
Fixed	400/19	5
Fixed	400/19	5
Fixed	430/21	5
Fixed	430/21	5

MATERIALS
Scrim, X-Ply, Ever Clear Window

COLOR COMBINATIONS
Blue, Green, Orange, White



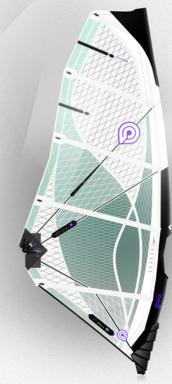
PRO CONTROL WAVE SERIES™

The 2012 GURU offers unbeatable high wind comfort and control, flexible feeling and smooth, forward driving power

Finger tip handling and and easily neutralized in transitions. It comes with an Ever Clear window and all scrim and x-ply construction, resulting in incredible strength and light weight, great power and unbeatable high wind control.

New for 2012 are a much lighter construction weight, resulting in a stronger and lighter feeling on the water.

PRO™ CONSTRUCTION Our most advanced sail construction combines light weight and excellent durability by blending the latest in scrim film technology and durable X-Ply. These premium sails are equipped with Carbon Stretch Control™ tendons, the Poly Clew™ angled outhaul system and Kevlar® Real Frame™ panels.





LIMITED **COLOR COMBINATION**

Ivory without the bad conscience. You have all been asking for it ever since the very first pictures of Levi destroying Hookipa with his colorless prototypes.

Well here it is, the White Edition. The only color you will find on these sails is the trademark Goya violet, used for some of the bare essential printing. Other than that, these sails are pure, no frills, trend resistant windsurfing products.

GURU PRO	SIZE	LUFF	воом	TOP	RDM	BAT	MATERIALS
Control Wave	2.7	310	128	Adjust	340/15	4	Scrim, X-Ply, Ever Clear Window
Control Wave	3.0	327	134	Adjust	340/15	5	Scrim, X-Ply, Ever Clear Window
Control Wave	3.3	348	140	Adjust	340/15	5	Scrim, X-Ply, Ever Clear Window
Control Wave	3.7	376	145	Adjust	370/17	5	Scrim, X-Ply, Ever Clear Window
Control Wave	4.0	393	150	Adjust	370/17	5	Scrim, X-Ply, Ever Clear Window
Control Wave	4.2	397	155	Adjust	370/17	5	Scrim, X-Ply, Ever Clear Window
Control Wave	4.5	407	159	Fixed	400/19	5	Scrim, X-Ply, Ever Clear Window
Control Wave	4.7	417	163	Fixed	400/19	5	Scrim, X-Ply, Ever Clear Window
Control Wave	5.0	427	167	Fixed	400/19	5	Scrim, X-Ply, Ever Clear Window
Control Wave	5.3	437	175	Fixed	430/21	5	Scrim, X-Ply, Ever Clear Window
Control Wave	5.6	447	179	Fixed	430/21	5	Scrim, X-Ply, Ever Clear Window

MATERIALS
Scrim, X-Ply, Ever Clear Window Scrim, X-Ply, Ever Clear Window Scrim, X-Ply, Ever Clear Window
Scrim, X-Ply, Ever Clear Window Scrim, X-Ply, Ever Clear Window Scrim, X-Ply, Ever Clear Window
Scrim, X-Ply, Ever Clear Window Scrim, X-Ply, Ever Clear Window
Scrim, X-Ply, Ever Clear Window Scrim, X-Ply, Ever Clear Window Scrim, X-Ply, Ever Clear Window
Scrim, X-Ply, Ever Clear Window

COLOR COMBINATIONS Blue, Green, Orange, White Blue, Green, Orange, White



2012 Eclipse

PRO POWER WAVE SERIES™

The 2012 ECLIPSE is our world-wide power wave and maneuver sail. Juicy light wind power supply with direct delivery and great high wind control. The Eclipse comes in all x-ply and scrim construction and will last through whatever you take it into.

New for 2012 are a much lighter construction weight, resulting in a stronger and lighter feeling on the water, as well as a stronger, more elaborated built. On top the Eclipse now comes with more forward power delivery with improved high end control.

PRO™ CONSTRUCTION Our most advanced sail construction combines light weight and excellent durability by blending the latest in scrim film technology and durable X-Ply. These premium sails are equipped with Carbon Stretch Control™ tendons, the Poly Clew™ angled outhaul system and Kevlar® Real Frame™ panels.







ECLIPSE PRO
Power Wave

SIZE	LUFF	ВООМ
3.4	352	142
3.7	372	148
4.0	380	151
4.2	387	155
4.5	397	160
4.7	407	165
5.0	417	170
5.3	427	175
5.7	442	180
6.2	457	189
6.8	472	199

TOP	RDM	BAT
Adjust	340/15	5
Adjust	370/17	5
Fixed	400/19	5
Fixed	400/19	5
Fixed	400/19	5
Fixed	430/21	5
Fixed	430/21	5

Fixed

460/25 5

M.	ATE	RIA	LS	
Sc	rim,)	K-Pl	/	
Sc	rim,	K-Pl	/	
Sc	rim,)	K-Ply	/	
Sc	rim,)	K-Ply	/	
Sc	rim,)	K-Ply	/	
Sc	rim,)	K-Ply	/	
Sc	rim,)	K-Ply	/	
Sc	rim,)	K-Ply	/	
Sc	rim,)	K-Ply	/	
Sc	rim,)	K-Ply	/	
Sc	rim,)	K-Ply	/	

COLOR COMBINATIONS
Blue, Green, Orange, White



2012 Eclipse

PRO POWER WAVE SERIESTM

The 2012 ECLIPSE is our world-wide power wave and maneuver sail. Juicy light wind power supply with direct delivery and great high wind control. The Eclipse comes in all x-ply and scrim construction and will last through whatever you take it into.

New for 2012 are a much lighter construction weight, resulting in a stronger and lighter feeling on the water, as well as a stronger, more elaborated built. On top the Eclipse now comes with more forward power delivery with improved high end control.

PRO™ CONSTRUCTION Our most advanced sail construction combines light weight and excellent durability by blending the latest in scrim film technology and durable X-Ply. These premium sails are equipped with Carbon Stretch Control™ tendons, the Poly Clew™ angled outhaul system and Kevlar® Real Frame™ panels.





LIMITEDCOLOR COMBINATION

Ivory without the bad conscience. You have all been asking for it ever since the very first pictures of Levi destroying Hookipa with his colorless prototypes.

Well here it is, the White Edition. The only color you will find on these sails is the trademark Goya violet, used for some of the bare essential printing. Other than that, these sails are pure, no frills, trend resistant windsurfing products.

ECLIPSE PRO	SIZE	LUFF	воом	ТОР	RDM	BAT	MATERIALS
Power Wave	3.4	352	142	Adjust	340/15	5	Scrim, X-Ply
Power Wave	3.7	372	148	Adjust	370/17	5	Scrim, X-Ply
Power Wave	4.0	380	151	Adjust	370/17	5	Scrim, X-Ply
Power Wave	4.2	387	155	Adjust	370/17	5	Scrim, X-Ply
Power Wave	4.5	397	160	Adjust	370/17	5	Scrim, X-Ply
Power Wave	4.7	407	165	Fixed	400/19	5	Scrim, X-Ply
Power Wave	5.0	417	170	Fixed	400/19	5	Scrim, X-Ply
Power Wave	5.3	427	175	Fixed	400/19	5	Scrim, X-Ply
Power Wave	5.7	442	180	Fixed	430/21	5	Scrim, X-Ply
Power Wave	6.2	457	189	Fixed	430/21	5	Scrim, X-Ply
Power Wave	6.8	472	199	Fixed	460/25	5	Scrim, X-Ply

goyawindsurfing.com
WELCOME TO YOUR NEXT LEVEL

COLOR COMBINATIONS Blue, Green, Orange, White Blue, Green, Orange, White



2012 Eclipse


PRO POWER WAVE SERIES™

For further reduced weight and an even more direct feeling, we produce a Monofilm version of the 2012 ECLIPSE, called the Eclipse Mono, Replacing the main X-Ply window panel with 7 MIL Monofilm. It is available in the same sizes as the Eclipse. The clear window creates perfect visibility and a slightly crisper feel for those eager to squeeze the ultimate performance out of their gear.

The 2012 Eclipse Mono is very desirable to use for Freestyle and Greestylewave applications, offering you even more lift than the original version, surpassing it's juicy light wind power supply with direct delivery and great high wind control.

New for 2012 are a much lighter construction weight, resulting in a stronger and lighter feeling on the water, as well as a stronger, more elaborated built. On top the Eclipse Mono now comes with more forward power delivery with improved high end control.

PRO™ CONSTRUCTION Our most advanced sail construction combines light weight and excellent durability by blending the latest in scrim film technology and durable X-Ply. These premium sails are equipped with Carbon Stretch Control™ tendons, the Poly Clew™ angled outhaul system and Kevlar® Real Frame™ panels.



MO NO

MONOFILM WINDOW

More window. More oceanscape. Less weight. Less effort. The Eclipse Mono is a little extra altitude added to the pinnacle of Goya Sailmaking.

ECLIPSE MONO PRO	SIZE	LUFF	воом	ТОР	RDM
Power Wave	3.4	352	142	Adjust	340/15
Power Wave	3.7	372	148	Adjust	370/17
Power Wave	4.0	380	151	Adjust	370/17
Power Wave	4.2	387	155	Adjust	370/17
Power Wave	4.5	397	160	Adjust	370/17
Power Wave	4.7	407	165	Fixed	400/19
Power Wave	5.0	417	170	Fixed	400/19
Power Wave	5.3	427	175	Fixed	400/19
Power Wave	5.7	442	180	Fixed	430/21
Power Wave	6.2	457	189	Fixed	430/21
Power Wave	6.8	472	199	Fixed	460/25

Scrim X	-Plv. Monofilm
	-Ply, Monofilm
Scrim, X	-Ply, Monofilm
crim, X	-Ply, Monofilm

COLOR COMBINA	TIONS
Blue	

goyawindsurfing.com

WELCOME TO YOUR NEXT LEVEL

BAT

5

5

5

5

5

5

5

5

5

5

PRO QUAD WAVE SERIES™

The all new Four Batten BANZAI is a low-end focused, power wave and maneuver sail, with quick and constant power delivery. The reduced batten count and super light scrim materials throughout, make the construction utmost light. Stability is achieved through the unique Carbon Fiber Stretch Control System that supports the entire sail body, and the large monofilm window offers incredible visibility.

The BANZAI's low end range is massive because of it's power profile, lightness and responsiveness. When paired with a modern high volume board, the BANZAI will allow you to use a smaller size sail than before. For example an average size guy on a Custom Quad 84 can use a 4.6 BANZAI when normally riding a 5.0 GURU or ECLIPSE.

The BANZAI concept is all about generating as much lift as possible in a smaller sail size. Because of the tight leech and central draft profile, the BANZAI provides extremely quick planing, plus quick and responsive handling in maneuvers. Super quick rake and sheet angle adjustments are effortless on this sail. The huge monofilm window provides incredible visibility through the sail allowing you to anticipate your path through the water ahead.



Quad Wave Quad Wave

Quad Wave


Quad Wave



IZE	LUFF	воом
.3	348	141
.6	363	146
.9	378	152
.3	393	157
.6	413	162
.9	423	167

TOP	RDM	BAT
Adjust	340/15	4
Adjust	340/15	4
Fixed	370/17	4
Fixed	370/17	4
Fixed	400/19	4
Fixed	400/19	4





MATERIALS	
Scrim, Monofilm	



Blue, Green, Orange, White
Blue, Green, Orange, White
Blue, Green, Orange, White
Dive Cuses Overes Mileita

Blue, Green, Orange, White Blue, Green, Orange, White Blue, Green, Orange, White



PRO QUAD WAVE SERIES™


The all new Four Batten BANZAI is a low-end focused, power wave and maneuver sail, with quick and constant power delivery. The reduced batten count and super light scrim materials throughout, make the construction utmost light. Stability is achieved through the unique Carbon Fiber Stretch Control System that supports the entire sail body, and the large monofilm window offers incredible visibility.

The BANZAI's low end range is massive because of it's power profile, lightness and responsiveness. When paired with a modern high volume board, the BANZAI will allow you to use a smaller size sail than before. For example an average size guy on a Custom Quad 84 can use a 4.6 BANZAI when normally riding a 5.0 GURU or ECLIPSE.

The BANZAI concept is all about generating as much lift as possible in a smaller sail size. Because of the tight leech and central draft profile, the BANZAI provides extremely quick planing, plus quick and responsive handling in maneuvers. Super quick rake and sheet angle adjustments are effortless on this sail. The huge monofilm window provides incredible visibility through the sail allowing you to anticipate your path through the water ahead.



BANZAI PRO	SIZE	LUFF	ВООМ
Quad Wave	3.3	348	141
Quad Wave	3.6	363	146
Quad Wave	3.9	378	152
Quad Wave	4.3	393	157
Quad Wave	4.6	413	162
Quad Wave	4.9	423	167



TOP	RDM	BAT	MATERIALS
Adjust	340/15	4	Scrim, Monofilm
Adjust	340/15	4	Scrim, Monofilm
Fixed	370/17	4	Scrim, Monofilm
Fixed	370/17	4	Scrim, Monofilm
Fixed	400/19	4	Scrim, Monofilm
Fixed	400/19	4	Scrim, Monofilm

white EDITION	
IMITED	

LIMITED COLOR COMBINATION

Ivory without the bad conscience. You have all been asking for it ever since the very first pictures of Levi destroying Hookipa with his colorless prototypes.

Well here it is, the White Edition. The only color you will find on these sails is the trademark Goya violet, used for some of the bare essential printing. Other than that, these sails are pure, no frills, trend resistant windsurfing products.

COLOR COMBINATIONS

Blue, Green, Orange, White Blue, Green, Orange, White



2012 Freesurf

ECO CROSSOVER SERIES™

The 2012 FREESURF offers an entry into high performance wave style sailing at an attractive price. Incorporating key features of the premium models, the FREESURF is powerful, light, and easy to handle in a wide variety of conditions. First jibe, first jump, or just blasting along, the FREESURF is pure and simple windsurfing fun.

ECO™ CONSTRUCTION These sails are a win win for both you and mother nature. They are at the same time economical and ecological by making use of factory overstocked genuine Goya foils and cloth. Hence the need and impact of producing new materials is reduced considerably, saving energy, raw materials and waste.



SIZE	LUFF	воом	ТОР	RDM	BAT
3.7	372	152	Adjust	370/17	5
4.0	377	156	Adjust	370/17	5
4.2	387	160	Adjust	370/17	5
4.5	397	165	Adjust	370/17	5
4.7	407	170	Fixed	400/19	5
5.0	417	175	Fixed	400/19	5
5.3	427	180	Fixed	400/21	5
5.7	442	185	Fixed	430/21	5
6.2	457	190	Fixed	430/21	5
6.8	472	200	Fixed	460/25	5
	3.7 4.0 4.2 4.5 4.7 5.0 5.3 5.7 6.2	3.7 372 4.0 377 4.2 387 4.5 397 4.7 407 5.0 417 5.3 427 5.7 442 6.2 457	3.7 372 152 4.0 377 156 4.2 387 160 4.5 397 165 4.7 407 170 5.0 417 175 5.3 427 180 5.7 442 185 6.2 457 190	3.7 372 152 Adjust 4.0 377 156 Adjust 4.2 387 160 Adjust 4.5 397 165 Adjust 4.7 407 170 Fixed 5.0 417 175 Fixed 5.3 427 180 Fixed 5.7 442 185 Fixed 6.2 457 190 Fixed	3.7 372 152 Adjust 370/17 4.0 377 156 Adjust 370/17 4.2 387 160 Adjust 370/17 4.5 397 165 Adjust 370/17 4.7 407 170 Fixed 400/19 5.0 417 175 Fixed 400/19 5.3 427 180 Fixed 400/21 5.7 442 185 Fixed 430/21 6.2 457 190 Fixed 430/21

MATERIALS	
X-Ply, Mono Film	

COLOR COMBINATIONS
Turquoise, Orange



ECO FREERIDE & FREERACE SERIES™

The 2012 NEXUS is a No-Cam Freeride & Freerace sail that supplies the maximum of power, speed and control in the Goya Sail range. The NEXUS is pure performance. While cut for power, speed and control in all sizes, the focus is on maneuverability in sizes 4.3 to 6.9 and lift and control in sizes 7.5 to 9.0. Forward and focused drive and crisp, easy handling make NEXUS the "go to" sail for maximum performance in bump and jump and flat water conditions.

Sizes 4.3 to 6.9 come as a six batten deisgn, while sizes 7.5 to 9.0 come with seven battens, offering maximum drive while sharing the same built and features.

ECO™ CONSTRUCTION These sails are a win win for both you and mother nature. They are at the same time economical and ecological by making use of factory overstocked genuine Goya foils and cloth. Hence the need and impact of producing new materials is reduced considerably, saving energy, raw materials and waste.

NEXUS 6 BATTEN MODEL SHOWING

GOYA NEXUS. THE GOYA SPEED SAIL.





NEXUS ECO	SIZE	LUFF	воом	ТОР	RDM	BA
Freeride	4.3	390	162	Adjust	370/17	6
Freeride	4.9	412	170	Adjust	400/19	6
Freeride	5.4	437	175	Adjust	430/21	6
Freeride	5.9	451	185	Adjust	430/21	6
Freeride	6.4	467	195	Fixed	460/25	6
Freeride	6.9	486	200	Fixed	460/25	6
Freerace	7.5	484	212	Fixed	460/25	7
Freerace	8.2	499	220	Fixed	490/29	7
Freerace	9.0	515	232	Fixed	490/29	7

MATERIALS X-Ply, Mono Film X-Plv. Mono Film X-Ply, Mono Film

COLOR COMBINATIONS Turquoise, Rapsberry Turquoise, Rapsberry



2012 Nexus

ECO FREERIDE & FREERACE SERIES™

The 2012 NEXUS is a No-Cam Freeride & Freerace sail that supplies the maximum of power, speed and control in the Goya Sail range. The NEXUS is pure performance. While cut for power, speed and control in all sizes, the focus is on maneuverability in sizes 4.3 to 6.9 and lift and control in sizes 7.5 to 9.0. Forward and focused drive and crisp, easy handling make NEXUS the "go to" sail for maximum performance in bump and jump and flat water conditions.

Sizes 4.3 to 6.9 come as a six batten deisgn, while sizes 7.5 to 9.0 come with seven battens, offering maximum drive while sharing the same built and features.

ECO™ CONSTRUCTION These sails are a win win for both you and mother nature. They are at the same time economical and ecological by making use of factory overstocked genuine Goya foils and cloth. Hence the need and impact of producing new materials is reduced considerably, saving energy, raw materials and waste.



NEXUS 7 BATTEN MODEL SHOWING

GOYA NEXUS. THE GOYA SPEED SAIL.



NEXUS ECO	
Freeride	
Freerace	
Freerace	
Freerace	

SIZE	LUFF	BOOM
4.3	390	162
4.9	412	170
5.4	437	175
5.9	451	185
6.4	467	195
6.9	486	200
7.5	484	212
8.2	499	220
9.0	515	232

TOP	RDM	BAT
Adjust	370/17	6
Adjust	400/19	6
Adjust	430/21	6
Adjust	430/21	6
Fixed	460/25	6
Fixed	460/25	6
Fixed	460/25	7
Fixed	490/29	7
Fixed	490/29	7

MATERIA	S
X-Ply, Mond	
X-Ply, Mond	Film

COLOR COMBINATIONS
Turquoise, Rapsberry



2012 Storm

PRO CONTROL WAVE SERIES™

STORM PRO

Control Wave

Control Wave

Control Wave

Control Wave

The 2012 STORM is the sail for kid's high performance windsurfing. The STORM design is based on the GURU concept. Flexible and easy control along with a forward driving power delivery. For 2012 the STORM is again significantly lighter, improving the overall handling characteristics of the sail to make the Storm as easy to ride as possible."

The Storm uses unique super light Scrim, in extensive areas of the sail's surface. Bright colors are used, so you can see your little sailor on the water. Areas prone to more wear are featured in X-Ply. The perimeter of the sail is reinforced with Kevlar panels.

PRO™ CONSTRUCTION Our most advanced sail construction combines light weight and excellent durability by blending the latest in scrim film technology and durable X-Ply. These premium sails are equipped with Carbon Stretch Control™ tendons, the Poly Clew™ angled outhaul system and Kevlar® Real Frame™ panels.

SIZE

2.5

3.0

3.5

4.0

LUFF

295

314

347

367

воом

124


132

139

145



		2
TOP	RDM	BAT
Adjust	310/8,2	4
Adjust	310/8,2	4
Adjust	340/13	4
Adjust	7/0/17	1



MATERIALS
Scrim, X-Ply, Ever Clear Window



co	LOR COMBINATIONS
Blue	e, Green, Orange
Blue	e, Green, Orange
Blue	e Green Orange

Blue, Green, Orange

2012 Surf

ECO FUN & BEGINNER SERIESTM

The 2012 SURF is the sail of choice for all instructors, windsurf schools and self-taught adventurers. With it's full dacron panels, reinforced perimeter, integrated mast pad, and indestructible Ever Clear window, it is a sail that will last for years. Lightweight and durable.

A full head batten and a short leech batten provide stability in both light and strong winds. Adjustable head webbing allows compatibility with any RDM mast. A large viewing window provides clear and durable sight through the sail. Bright colors make it safe and easy to spot on the water, and fun to look at.

It's the sail we've designed to teach our own children. The SURF is the perfect choice for learning to up haul and for learning the basic principals of sailing.

ECO™ CONSTRUCTION These sails are a win win for both you and mother nature. They are at the same time economical and ecological by making use of factory overstocked genuine Goya foils and cloth. Hence the need and impact of producing new materials is reduced considerably, saving energy, raw materials and waste.





FREESURF ECO	
Fun & Beginner	

SIZE	LUFF	ВООМ
1.5	223	105
2.0	262	122
2.5	296	135
3.0	322	145
3.5	348	155
4.0	375	165

TOP	RDM	BA
Adjust	2 Piece	2

MATERIALS
Dacron, Ever Clear Window

COLOR COMBINATIONS		
Neon Yellow, Neon Orange		
Noon Vollay Noon Orango		

Neon Yellow, Neon Orange Neon Yellow, Neon Orange Neon Yellow, Neon Orange Neon Yellow, Neon Orange Neon Yellow, Neon Orange

